Name:		Novel:
-------	--	--------

10th Honors/Gifted Book Clubs

Second Semester Spring 2019

**Goals:** to encourage thinking about the ideas in these books and to broaden understanding of themes and the development of characters by discussing these books with others; to participate in a community book club where we learn from the perspective of others

In each class, groups of **3-5 people** are going to form a book club based on their interests. Throughout a few weeks, we will read our novels independently and consider these questions:

What are the overarching themes?

What does this book suggest about humanity?

Why is this an example of literature versus "just a book"?

Your group will set your reading schedule, but everyone is responsible for the reading.

Read all of the pages assigned each week before your Book Club meets.

Bring **1** question and **1** comment to each book club meeting. Your questions should be thought provoking. Your comments should add to the discussion of the literary merits of the work.

Dates	3-13	3-18	3-21	3-26	3-29
Topic	Setting	Characterization	Conflict	Literary	Theme
	_			Devices	
Pages					
read by					
date					

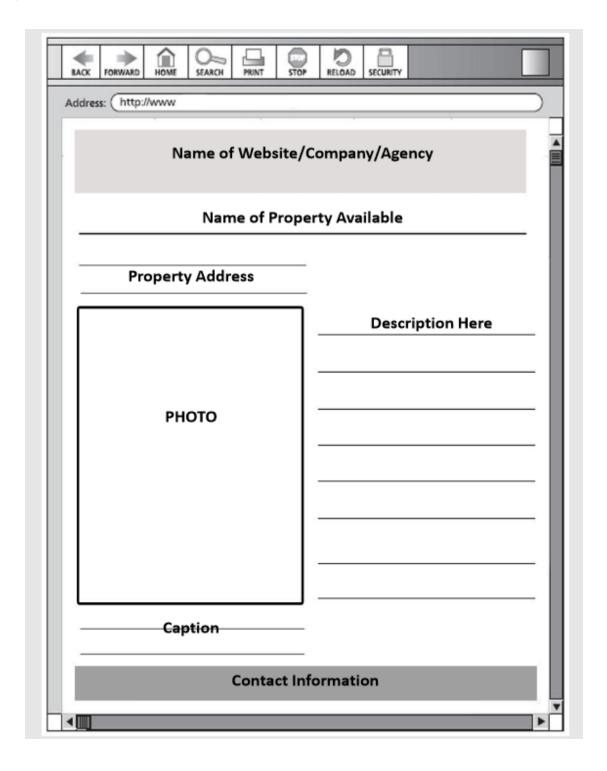
Please read a different book than you read last semester.

Books: Antigone, A Separate Peace, Night, Anthem, Pride and Prejudice, Death of a Salesman, Book Thief, Metamorphosis

Name:	Novel:	
	Setting	
Date:	Book club Set 1	10 <sup>th</sup> H/G Literature
All of these should be answered here. You a should include the premise of the question.	*	•
Group Members (place an * next to their nar club meeting day, please complete meeting i		
Title:		
Author:		
Group Norms:		
1.		
2.		
3.		
4.		
# of pages read for this meeting:		
Task 1 Questions asked about the assigned	reading. Write student's	name and then question.
1.		
2.		
3.		
4.		
5.		
Task 2 - Comments about assigned text: nan	ne and comment	
1.		
2.		
3.		
4.		
5.		
Pages/Chapters due for next meeting:	_ Next meeting date	e:

## Setting

Directions: Imagine you are a website designer and a family has tasked with you creating a page to highlight their property. Create a webpage that describes their property (setting) to prospective visitors. Be sure to use words, phrases, and ideas from the text as you design your page. Use a sheet of clean white paper to design your website. Each detail must relate to the work.



Name:	No	ovel:	
Ch	aracter	(s)	
Date:	_ Bo	ok club Set 2	10 <sup>th</sup> H/G Literature
All of these should be answered here. You d should include the premise of the question.		-	<u>-</u>
Group Members (place an * next to their nan club meeting day, please complete meeting n		•	
# of pages read for this meeting:			
Remember to fo	llow you	ar Group Norms	
Task 1 Questions asked about the assigned r	eading.	Write student's	name and then question.
1.			
2.			
3.			
4.			
5.			
Task 2 - Comments about assigned text: nam	ne and co	omment	
1.			
2.			
3.			
4.			
5.			
Pages/Chapters due for next meeting:	N	Next meeting date	<b>:</b> :

Name:	Novel:

## **Body Biography for Characterization**

Directions: Each member of your book talk group needs a different character. For your character, create a body biography – a visual and written portrait illustrating several aspects of the character's life within the work. Choices should be based on the text because you will be explaining/ defending them.

Author's Tool of Characterization – Authors give character information in several ways.

- 1. Direct characterization What the character says, does, or thinks
- 2. Indirect Characterization What other character's say about him/her

On a separate sheet of plain white paper, draw a character. (I'm including a paper doll as an example). Label the following body parts from the story (you can use your own words, but be prepared to defend them) on the body outline. Be sure to give your character style after you add the details (color, props, symbols, clothing). Your details must be true to the character as he/she is depicted in the work.

Eyes – something the character knows or sees that no one else does; one for each eye

**Ears** – what other characters say about him/her; one for each ear (quotes)

**Mouth** – what the character says (a quote)


**Heart** – character's feelings/ emotions

**Hands** – something character wants most; one for each hand

**Feet** – something they have done; one for each foot.

Use colors that symbolize your character.


On the back, write a character analysis that describes the literary reasons for your characters actions, motivations, literary role in work. Include character name, quotes, title of work, author of work, and literary position of your character: protagonist, antagonist, flat, round, stock (what type). Follow guidelines in colorful writing packet. Write in third person.



# Color Symbolism Chart

Color		Symbolism
Red	P	Excitement, energy, passion, desire, speed, strength, power, heat, love, aggression, danger, fire, blood, war, violence, aggression, all things intense and passionate.
Yel	Y ellow	Joy, happiness, optimism, idealism, imagination, hope, sunshine, summer, gold, philosophy, dishonesty, cowardice, be trayal, jealousy, cove tousness, deceit, illness, hazard.
Bh	Blue	Peace, tranquility, calm, stability, harmony, unity, trust, truth, confidence, conservatism, security, cleanliness, order, loyalty, sky, water, cold, technology, depression, appetite suppressant.
ō	Orange	Energy, balance, warmth, enthusiasm, vibrant, expansive, flamboyant, demanding of attention.
G	Green	Nature, environment, healthy, good luck, renewal, youth, vigor, spring, generosity, fertility, jealousy, inexperience, envy, misfortune.
Pun	Purple	Royalty, spirituality, nobility, spirituality, ceremony, mysterious, transformation, wisdom, enlightenment, cruelty, arrogance, mourning.
Gray	ay	Security, reliability, intelligence, staid, modesty, dignity, maturity, solid, conservative, practical, old age, sadness, boring
Bro	Brown	Earth, hearth, home, outdoors, reliability, comfort, endurance, stability, simplicity, and comfort.
W	White	Reverence, purity, simplicity, cleanliness, peace, humility, precision, innocence, youth, birth, winter, snow, good, sterility, marriage (Western cultures), cold, clinical, sterile.
Bla	Black	Power, sexuality, sophistication, formality, elegance, wealth, mystery, fear, evil, anonymity, unhappiness, depth, style, evil, sadness, remorse, anger, underground, good technical color, mourning, death (Western cultures).

Name:	Novel:



Title \_\_\_\_\_ Author \_\_\_\_\_ Character \_\_\_\_

Name:	Novel:
	Conflict
Date:	Book club Set 3 10 <sup>th</sup> H/G Literature
	ed here. You don't have to write the question, but your answer the question. Submit this sheet to earn credit for this meeting.
	ext to their name if they are absent): If you are absent on a book plete meeting notes just as you would if you had been here.
Title:	
Author:	
R	Remember to follow your Group Norms
# of pages read for this meeting	ng:
Task 1 Questions asked abou	t the assigned reading. Write student's name and then question.
1.	
2.	
3.	
4.	
5.	
Task 2 - Comments about assi	igned text: name and comment
1.	
2.	
3.	
4.	
5.	
Pages/Chapters due for next n	neeting: Next meeting date:

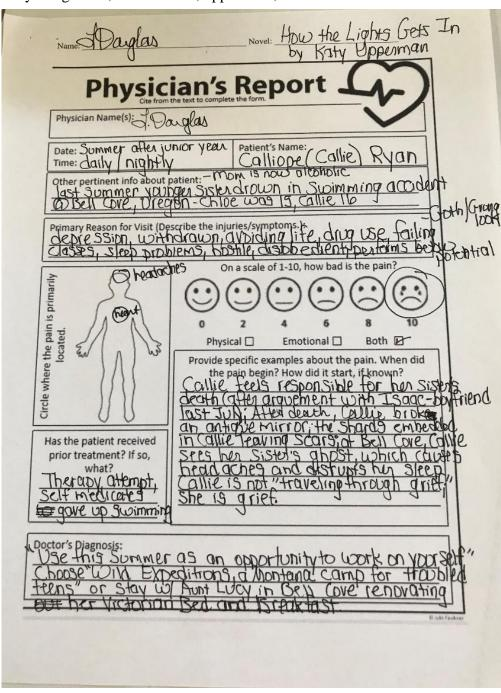
Name:	Novel	

## **Conflict**

Directions: The purpose of this activity is to focus on details regarding a main character's emotional or physical pain or injuries, even those leading to death. Whatever the character's illness (mental or physical), use the text and inferences (beyond the surface details), so you can truly understand the magnitude of the illness and its role in the story. Use text citations to complete the form.

Examples of illness – guilt, longing, heart disease, madness, jealousy, ambition, love, parents' divorce, dreams, family obligations, confinement, oppression, and others

Each member of your group needs to choose a different MAIN character. Each individual student should complete the physician's form for the character you select.



Name:	Novel:	

## Physician's Report



Physician Name(s):					_\	
Date: Time:		Patient	's Name	:		
Other pertinent info about p	Other pertinent info about patient:					
Primary Reason for Visit (Describe the injuries/symptoms.):						
Circle where the pain is primarily located.  Has the patient received prior treatment? If so, what?	Physic	al 🗆	Emot	ional  about the	8 Both	10 hen did
Doctor's Diagnosis:						

Name:	Novel:
	Literary Devices
Date:	Book club Set 4 10 <sup>th</sup> H/G Literature
	here. You don't have to write the question, but your answer e question. Submit this sheet to earn credit for this meeting.
	t to their name if they are absent): If you are absent on a book te meeting notes just as you would if you had been here.
Title:	
Author:	
Remembe	r to follow your Group Norms
# of pages read for this meeting:	
Task 1 Questions asked about th	ne assigned reading. Write student's name and then question.
1.	
2.	
3.	
4.	
5.	
Task 2 - Comments about assign	ed text: name and comment
1.	
2.	
3.	
4.	
5.	
Pages/Chapters due for next mee	eting: Next meeting date:

Name:	Novel	:

## **Literary Devices**

Literary devices are tools and techniques that authors use to add meaning to works, communicate ideas, and develop themes. Various types work along with setting, plot, conflict, and characterization to improve the richness and clarity of the work. There are hundreds of literary devices. Check with me before you use a device not listed here.

Directions: Each member of your group must work individually. Choose six different literary devices found in your text and complete the Scavenger Hunt attached. You may choose only one type of irony, one type of imagery, one sound device, and so on. Your group may work together, but each member must do his/her own work. Verbatim responses will result in zero points.

Allusion, anachronism, metaphor, simile, personification, foreshadowing, symbol, irony, imagery, flashback, frame story, hyperbole, juxtaposition, paradox, oxymoron, personification, synecdoche, epigraph, euphemism, foils, and others

Do not copy these examples.



Name:	Novel	

## **Literary Device Scavenger Hunt**

Using six different literary devices, write the device, the quote (with citation), and an explanation of its use in the boxes. Don't only comment that the device is used in the work; explain why and how it is used. Use your literary analysis skills to explain the significance of the device.



	·
Device:	Device:
Citation:	Citation:
Citation.	Citation.
Explanation:	Explanation:
1	1
Device:	Device:
Citation:	Citation:
Explanation:	Explanation:
Explanation.	Explanation.
Device:	Device:
Citation:	Citation:
Explanation:	Explanation:

Name:	Novel:
	Theme
Date:	Book club Set 5 10 <sup>th</sup> H/G Literature
	red here. You don't have to write the question, but your answer f the question. Submit this sheet to earn credit for this meeting.
1 1	next to their name if they are absent): If you are absent on a book aplete meeting notes just as you would if you had been here.
Title:	
Author:	
1	Remember to follow your Group Norms
# of pages read for this meeti	ng:
Task 1 Questions asked about	ut the assigned reading. Write student's name and then question.
1.	
2.	
3.	
4.	
5.	
Task 2 - Comments about ass	signed text: name and comment
1.	
2.	
3.	
4.	
5.	
Congratu	lations! You have finished your book club book.

Name:	Novel:

### Theme

Theme is the underlying or message in a literary work. It is not the subject of the work (students often confuse these). **It is a perception about human life.** Themes are rarely stated directly; they are inferred, and they are often subtle and objective. Themes are revealed by the way characters change in a story, how conflicts develop during the story, and statements made by the narrator or characters. Understanding theme involves understanding plot, characters, and setting. Any one story has multiple themes.

Theme may begin as one word, but it is always deeper. These words are topics that are important to the text, but it does not become a theme until a statement is made about the topic!

Prejudice, empathy, identity, oppression, ambition, individually, honesty, perseverance, family, loyalty, identity, ambition, guilt, power, sacrifice, love, trust, ignorance, freedom

How to find theme.

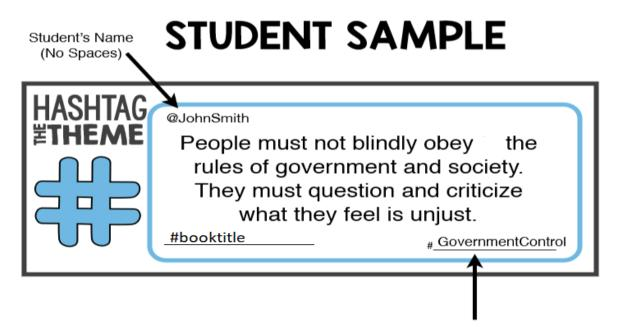
WRITING A THE STUDENT:	HEMATIC STA	ATEMENT
I. List some topics that (family, loyalty, identity, ambition,		eading and choose one. /e, trust, ignorance, freedom etc.) 
2. write a sentence about y The author thinks that	what the author thinks a	bout the topic you chose.
3. Remove "The author thinks tha	it" and rewrite the sentence to	o form a thematic statement.

Name:	Nove	l <b>:</b>

## **Hashtag the Theme**

Directions: Each member of your book club must find a unique theme for the work. Together your club should work through the process of defining and writing a theme for the work. Each individual member should Hashtag the Theme on a separate Tweet Sheet.

Your statement must be 140 characters or less (your name, book title, and hashtag will not be part of the 140 character limit.)



Hashtags (#) are used on social media to categorize information. This means that the # should have something to do with what the student writes (theme topic). It also should have no spaces.

